## **Manifolds**

Air distribution manifolds with a single inlet connection and a range in number of side outlets from 4 to 20, incorporating either ball valves or miniature needle valves

## **General Application**

ADME manifolds are designed to distribute air for panel and cabinet instrumentation and can be wall or pipe stand mounted easily.

#### **TECHNICAL DATA**

#### Materials

316 SS

#### **Connections:**

Inlet:


3/4" NPT female threaded; flanged option available

#### Side outlet:

1/4" NPT

#### Pressure (max):

6000 psig (414 barg)



#### **Features**

- Compact design enables lower installation costs and fewer potential leak points.
- Choice of ball valves or miniature needle valves with soft or hard seats.
- Secure mounting suitable for panels, walls and 2" (50 mm) NB pipe stand.
- ¾" NPT threaded inlet (as standard) or optional flanged.
- Drain valve fitted as standard opposite end of manifold body to inlet.
- Equally-spaced outlets as standard.

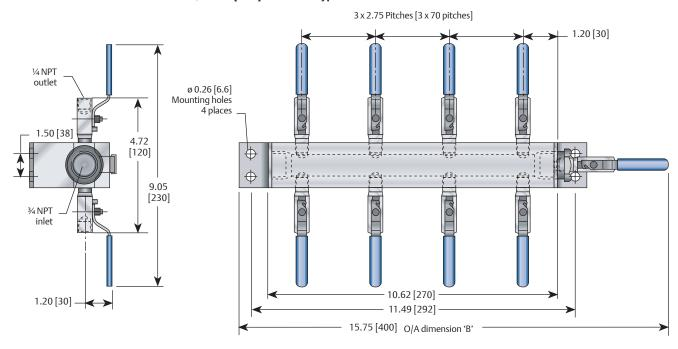


# **ADME SERIES**

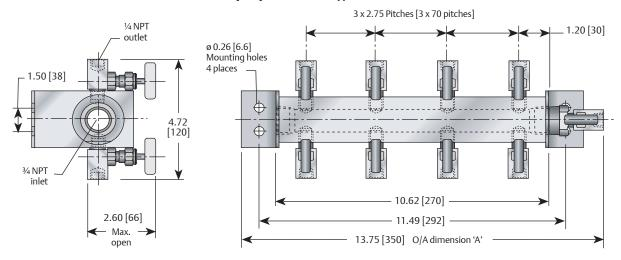
## Manifolds

### **Dimensions**

ADME.8.S.BVS-22 nominal dimensions, inches [mm] - Ball valve type



### ADME.8.S.H5VIS-22 nominal dimensions, inches [mm] - Needle valve type



# Overall Dimensions - inches [mm]

		_	-						
	4	6	8	10	12	14	16	18	20
Number of outlets	(2 x 2)	(2 x 3)	(2 x 4)	(2 x 5)	(2 x 6)	(2 x 7)	(2 x 8)	(2 x 9)	(2 x 10)
A (H5 valves)	8.35	11.10	13.75	16.61	19.37	22.12	24.88	27.64	30.39
	[212]	[282]	[350]	[422]	[492]	[562]	[632]	[702]	[772]
B (ball valves)	10.31	13.07	15.75	18.58	21.38	24.09	26.85	29.60	32.36
	[262]	[382]	[400]	[472]	[542]	[612]	[682]	[752]	[822]



## Manifolds

# Pressure Rating - valve type

Valve type	Pressure rating psig [barg]	Model number SS		
Ball valve, soft seat	725 psig [50 barg]	BVS-22		
H5-PTFE, hard seat	6000 psig [414 barg]	H5VIS-22		
H5-PTFE, soft seat	3000 psig [207 barg]	H5VKS-22		

# **Technical Specifications**

### **Standard materials**

SS - A479 316 SS

## Pressure rating (optional)

6000 psig [414 barg] maximum = special high pressure ball valve.

## **Standard Connections**

Threaded NPT to ANSI/ASME B1-20-1.

Flanged Inlet connections are available flanged.

## **Selection Guide**

ADME 6	S	H5VIS-22	-PB

BASIC SERIES		MATERIAL	VALVES		OPTIONS CODE		
Number of Oulets 4, 6, 8, 10, 12, 14, 16, 18, 20	s	316 SS	H5VIS-22	PTFE packed, 316 SS, metal seat	РВ	2-inch [50 mm] pipe bracket	
			H5VKS-22 BVS-22	PTFE packed, 316 SS, PCTFE seat Ball valve, 316 SS	FI SS	Flanged inlet (specify size and rating)  All 316 SS material on non wetted components	